# **XC-Series, Cordless Torque Wrench Pumps**

### ENERPAC.

**XC1502TE** 



## • Ideal for maintenance bolting applications requiring portability and convenience

- Interactive pendant provides visual and vibration feedback of pump operation
- Intelligent Auto-Cycle enables press and release actuation to cycle torque wrench until final torque is achieved
- User can set pressure and operate in manual or auto-cycle mode
- Superior run-time with 5Ah, 28V battery
- 6 metres detachable pendant control
- 100 mm glycerine-filled gauge for easy viewing
  - Bladder reservoir allows pump to be used in any position
- High-strength fiberglass reinforced composite housing provides superior durability in demanding job site environments
- Integrated handle and carrying strap for portability.

## Portable Battery Pump for Torque Applications



#### 28-Volt Battery

The **XC28V5** 5 Amps battery with Lithium-Ion technology for maximum battery performance.



#### Roll cage accessory option for both XC-TW and XC pump. Please order model number **XCRCTK**.



#### **Torque Wrenches**

The following torque wrenches are ideal for use with the XC-Series Cordless Torque Wrench Pumps:

**S-Series** S1500X S3000X **W-Series** W2000X W4000X RSL-Series RSL1500 RSL3000 RSL5000

Larger torque wrenches will work with the pump, battery run time and application speed will be impacted.

•

## **XC-Series, Cordless Torque Wrench Pumps**

XC

Series

**Reservoir Capacity:** 2,0 litres

Flow at Rated Pressure: 0,25 l/min

Maximum Operating Pressure:



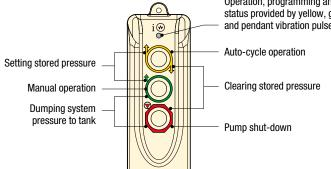
#### **Battery-Powered Torque Wrench Pumps**

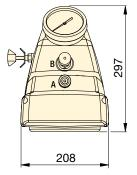
The XC-Series Cordless Torque Wrench pump is ideal for

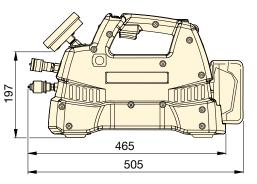
maintenance applications in the PowerGen, Oil & Gas and MRO markets. This portable pump is perfect for remote locations, sites that do not have access to power or where trip hazards are a concern.

The interactive pendant allows the user to set and clear pressure and operate in manual or auto-cycle mode. The pump has an easily accessible user adjustable valve for precise pressure control.

Torque Wrenc		Nut A/F (mm)	Stud (mm)	Pres- sure (bar)	Torque (Nm)	Faste- ners torqued
S3000	(	60	38	330	2035	32
W2000	X	60	38	350	1356	52







#### ▼ SELECTION CHART

Description	Oil Number		Itput Flow Ra	ite	Included with pump	à	
	(litres)		No Load	140 bar	700 bar		(kg) 1)
Cordless Pump Kit	2,0	XC-1502TB	2,05	0,49	0,25	2 batteries and 115V charger	12
Cordless Pump Kit	2,0	XC-1502TE	2,05	0,49	0,25	2 batteries and 230V charger	12
Cordless Pump	2,0	XC-1502T	2,05	0,49	0,25	No batteries or charger	12

<sup>1)</sup> Weight includes oil, without battery. battery weight 1,1 kg.

# Operation, programming and diagnostic status provided by yellow, green, red LED and pendant vibration pulses.



Motor Size: 0.37 kW

700 bar

#### **Torque Wrench Hoses**

Use Enerpac 700 bar THQ-700 Series torque wrench hoses with torque wrenches and pumps

2 m long, 2 hoses	THQ-702T
6 m long, 2 hoses	<b>THQ-706T</b>
12 m long, 2 hoses	THQ-712T

